

Kobelco SK500XDLC-10

There is no equal in its class when it comes to the drawbar pull. The heavy-duty Kobelco excavator delivers versatile efficiency and power coupled with speed and uncompromising operator comfort.

KEY FEATURES


- Heavy-duty arm reinforcement
- Improved filtration system
- Specially designed rock guards
- 2.64m³ heaped bucket capacity
- Standard reverse camera
- Auto-Idle Stop (AIS)





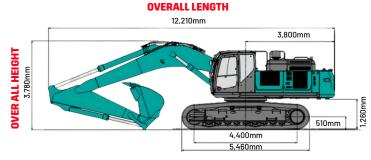


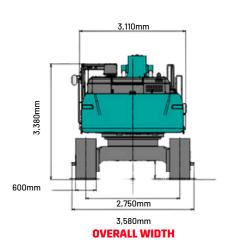


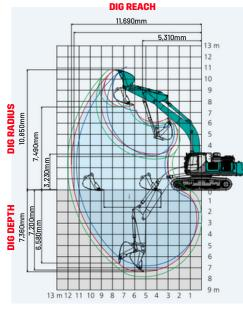




Low Loader







x - Approximate fuel consumption